

CAPITAL MARKETS DAY 2016

DELIVERING CORE BUSINESS EXCELLENCE AND INVESTING IN THE FUTURE

UNIQA Group London, 14th March 2016







	Outline	A. Brandstetter	Main Messages
	UNIQA 2.0: 2011–2015	A. Brandstetter	Achievements
	UNIQA 2.0: 2016–2020	A. Brandstetter	Overview
			Group Structure & Governance
Capital Markets Day			TOM & IT Core
			Digital Transformation
		K. Svoboda	Life
			P&C
			Health
			Financials
	Targets 2020	A. Brandstetter	Strategic & Financial Ambition



Main messages of today's presentation



Since 2011, UNIQA has built a strong capital foundation and established a solid financial track record

- B Initiatives & investments
- Current market conditions and decreasing investment yields challenge traditional business models
- B2 Initiatives have been launched to improve core business excellence and ensure relevance in the digital age
- Significant investments are required to advance UNIQA's business model for the future

C Attractive results

- As a consequence, UNIQA will be able to achieve attractive financial results
- C2 Constantly reduced capital requirements and sustainable cash flow generation enable increasing dividend payments

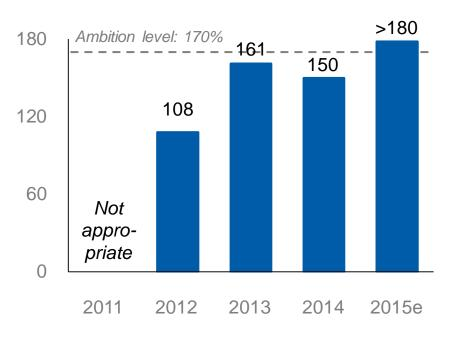




Since 2011, UNIQA has built a strong capital foundation and a solid financial track record

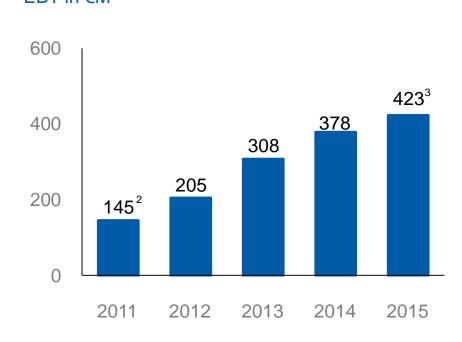
ECR¹ quota development

ECR quota in %



Profit from ordinary activities

EBT in €M



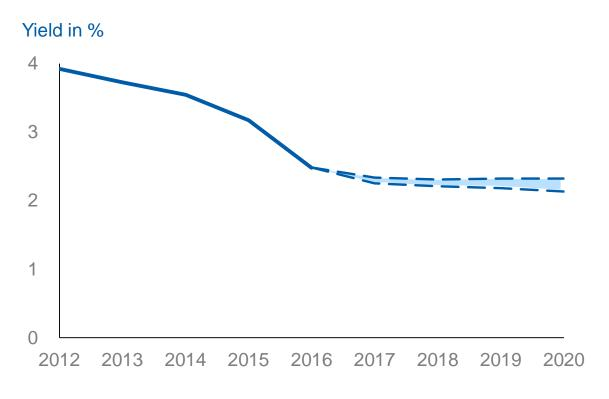
Strong capital position will be used to secure a successful future



B1

Current market conditions challenge traditional business models

Expected investment yield



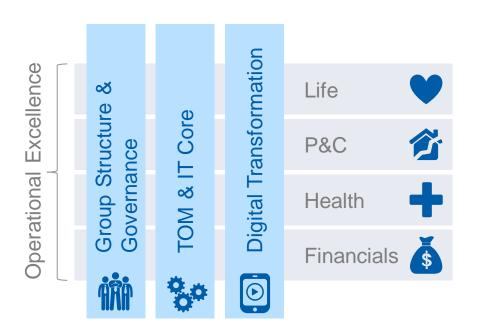
- Substantial decline in investment yield in 2016 driven mainly by
 - Ongoing low interest rate environment
 - Maturing of high interest rate bonds
 - Significantly reduced real estate sales in 2016
- Moderate requirement for reinvestments at current low yields due to matching concept
- Risk and illiquidity premiums to be used to ensure stabilisation from 2017 onwards



B2

Our key initiatives ensure core business excellence and relevance in the digital age

Overview of key initiatives



- Streamlined Group structure and governance model
 - Clear functional responsibilities
 - Reduction of board members
 - Merger into one risk carrier in Austria
- Harmonised operating model and IT
 - Definition/roll-out of Group-wide TOM
 - Renewal of core IT platform
- Continued digitisation of our business
 - Near-term: first wave of digital initiatives already under way
 - Mid-term: becoming a "Better Life Service Provider" in the digital age
- Continued focus on core business excellence

B3

Significant investments are required to advance UNIQA's business model

Investments assigned to initiatives

2016-2020

2021-2025

	Total Investment	Thereof Expensed	Total Investment	Thereof Expensed
Operational Excellence	€ 70M	€ 60M	-	-
Digitisation	€ 75M	€ 65M	-	-
Core IT	€ 185M	€ 115M	€ 150M- 200M	€ 100M– 115M
Sum total	€ 330M	€ 240M	€ 150M- 200M	€ 100M– 115M

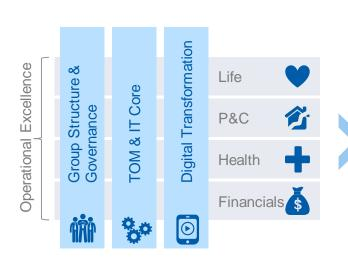




C1

UNIQA will be able to ensure attractive financial results

Key initiatives 2016–2020



Operating KPIs



Targeted financial results

13.5% operating ROE¹ average in 2017–2020

"Each year increasing DPS" in 2016–2020

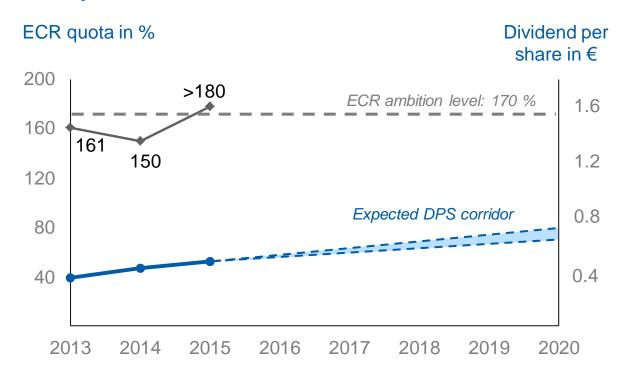
Net cost reduction and Combined Ratio improvement will provide attractive returns on key initiatives



C₂

Reduced capital requirements and sustainable cash flow enable increasing dividend payments

Anticipated dividends



- ECR quota expected to remain above ambition level from 2015 onwards
 - Product shift to less capital intensive products
 - Capital release from maturing guaranteed back book
 - Increasing operating profit in P&C

Constant increase of dividend per share anticipated for 2016–2020, despite extraordinary investments



Agenda

	Outline	A. Brandstetter	Main Messages
	UNIQA 2.0: 2011–2015	A. Brandstetter	Achievements
	UNIQA 2.0: 2016–2020	A. Brandstetter	Overview
			Group Structure & Governance
Capital Markets Day			TOM & IT Core
			Digital Transformation
		K. Svoboda	Life
			P&C
			Health
			Financials
	Targets 2020	A. Brandstetter	Strategic & Financial Ambition



In 2011, UNIQA defined its strategy taking it up to 2020

2011–2012 Get ready 2013–2015 Start winning 2016–2020 Create future

Achievements

What is our goal?

1



Customer growth

Double the number of customers by 2020

How can we achieve this goal?

2



Focus on core business

Focus on our core business as a primary insurer in our core markets of Austria and CEE

Where can we improve our core business?

3



Implementation of key programmes

- UNIQA Austria: Profitability
- Raiffeisen Ins. AT: Productivity
- UNIQA Int'l: Growth and profit
- Group: Improve risk return profile

What is required?



Solid capital base

- Strengthened capital base
- Simpler, more capital marketfriendly Group structure
- Re-IPO¹

Why is this attractive?

5



Attractive financials

Improve EBT by up to € 400M until 2015



Delivered: Customer growth & core business focus



Customer growth

Main achievements up to 2015

- ✓ No. 1 trusted insurance brand
- Strengthened regional presence
- ✓ Additionally net 2.5 million customers across both core markets

Customers





Focus on core business

- Focused investments in the insurance business in CEE
- Selective investments to support core business
- Exit from equity investments that are not linked to core business

Exemplary deal activities



Group



2011



Delivered: 4 key programmes effectively conducted

Main achievements up to 2015

UNIQA Austria: Profitability

- ✓ Back office consolidation
- Portfolio restructuring

Raiffeisen Ins. Austria: Productivity

- Cooperation agreement
- Significant increase in productivity

UNIQA Int'l: Growth and profit

- Organic and inorganic growth
- ✓ Bancassurance agreements

Group: Improve risk return profile

- Major balance sheet de-risking
- Solvency II implementation

COR 105% <u>-7.2pp</u> 97.8%²

Net Admin Cost Ratio¹

GWP in €

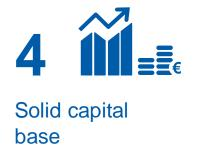
$$5.5BN \xrightarrow{+14\%} 6.3BN^2$$



Implementation of key programmes



Delivered: Capital base and earnings increased



Main achievements up to 2015

- Successful Re-IPO and placement of sub-tier bonds
- ✓ Total record equity increase
- Solid capital position without use of transitionals and including risk charge for all government bonds



- Consistent increase in profit from ordinary activities
 - 2011: € 145M² 2012: € 204M
 - 2013: € 308M 2014: € 378M
- Consistent increase in free surplus generation
- Substantial and constantly increasing dividends

Profit on ordinary activities in €²



UNIQA is well positioned today through UNIQA 2.0

UNIQA's achievements



— Targets defined in 2011 —

Targets defined now

2011–2012 *Get ready* 2013–2015 Start winning 2016–2020 Create future













Agenda

	Outline	A. Brandstetter	Main Messages
	UNIQA 2.0: 2011–2015	A. Brandstetter	Achievements
	UNIQA 2.0: 2016–2020	A. Brandstetter	Overview
			Group Structure & Governance
Capital			TOM & IT Core
Markets			Digital Transformation
Day		K. Svoboda	Life
			P&C
			Health
			Financials
	Targets 2020	A. Brandstetter	Strategic & Financial Ambition



Changing markets call for core business excellence



Low interest yield and volatile capital markets

- 10 year Euro swap¹: 0.9% (3.1% in 2011)
- ATX down ~20% since 2011²



Macro economic headwind

AT GDP at 0.8% (2015) vs. 2.0% forecast³

CEE GDP at -0.2% (2015) vs. 3.8% forecast³



Increased regulatory burden

- Solvency II
- IDD and PRIIPS, etc.



Changing customer expectations

- Convenient and holistic services
- Any time and omni-channel access

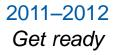


Increasing importance of technology in insurance

- Data science and analytics
- Automation and digitisation



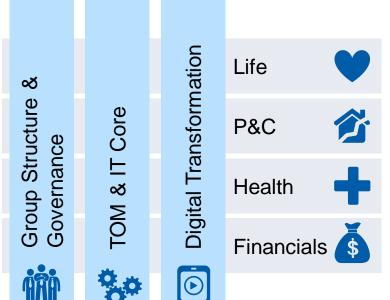
Distinct initiatives ensure business sustainability



2013–2015 Start winning 2016–2020 Create future

Ensure customer

Our key initiatives for core business excellence and digital relevance...



...have a positive effect on all our strategic pillars

Customer

_		growth	relevance
2		Focus on core business	Consciously invest in our future
3	V +	Implementation of key programmes	Programmes launched to further improve business excellence
4		Solid capital base	Monitor and secure capital strength
5		Attractive financials	Generate cash



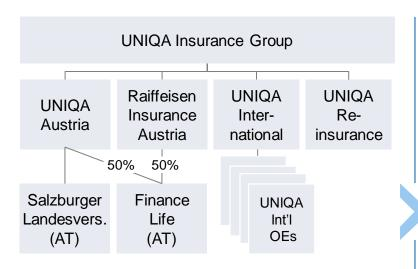
Agenda

	Outline	A. Brandstetter	Main Messages
	UNIQA 2.0: 2011–2015	A. Brandstetter	Achievements
	UNIQA 2.0: 2016–2020	A. Brandstetter	Overview
			Group Structure & Governance
Capital Markets Day			TOM & IT Core
			Digital Transformation
		K. Svoboda	Life
			P&C
			Health
			Financials
	Targets 2020	A. Brandstetter	Strategic & Financial Ambition



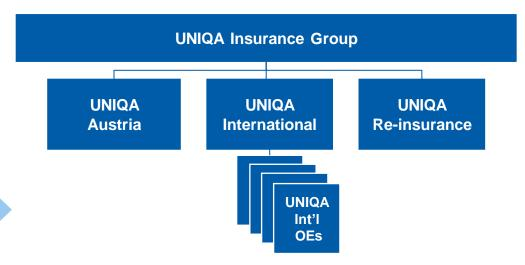
Structural integration of all risk carriers in Austria

Our Group structure today



- UIG as a Group Holding
- Four risk carriers in Austria
- Int'l Holding with regional heads

Our new functional Group structure (end of 2016)



- UIG as a streamlined Group Holding with functional steering
- One risk carrier in Austria
- Int'l Holding with refocused functional steering

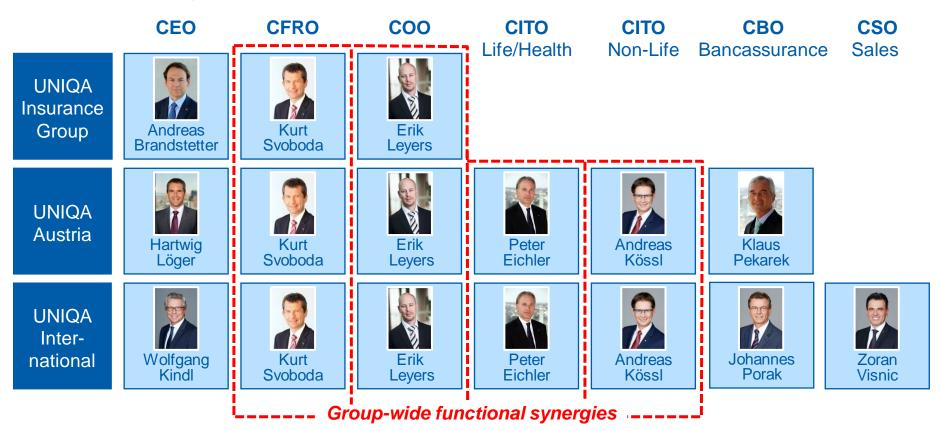
Re-organisation optimises synergies (merger of carriers, unified Group operations) while maintaining organisational agility

Health



Streamlined board level enables functional steering

Our UNIQA management team



Significant reduction in number of board members from 22 to 10



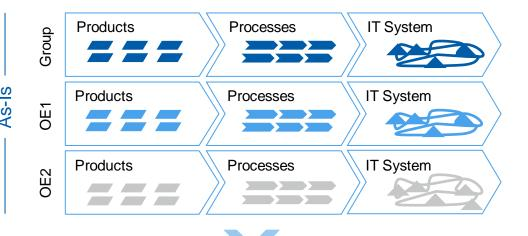
Agenda

	Outline	A. Brandstetter	Main Messages
	UNIQA 2.0: 2011–2015	A. Brandstetter	Achievements
	UNIQA 2.0: 2016–2020	A. Brandstetter	Overview
			Group Structure & Governance
Capital			TOM & IT Core
Markets			Digital Transformation
Day		K. Svoboda	Life
			P&C
			Health
			Financials
	Targets 2020	A. Brandstetter	Strategic and Financial Ambition



Systematic harmonisation of UNIQA's TOM

Schematic TOM target picture



Products IT System **Processes** Group Group OE 1 Standard specific \ Standard Group Layer OE 1 specific OE 1 specific OE 2 OE 2 specific OE 2 specific specific

- Leveraging Group synergies across products, processes and IT
- Target Operating Model (TOM) initiative in line with and enabled by new Group Structure & Governance measures
- TOM as a basis for the success of all other core business excellence initiatives
- As a result, sales functions are able to increase their focus on client coverage and servicing
- Group architecture for products and processes enables efficient IT core implementation



New core IT system as key element of TOM initiative

Modernisation of IT systems

- The current IT landscape cannot meet modern efficiency requirements
 - Parts of the IT systems are outdated
 - Different systems across different countries
 - Increasing complexity
- IT renewal offers significant opportunities
 - Meets changed customer demand and sales concepts
 - Is able to support digitisation initiatives
 - Increases cost and process efficiency

Investments in new IT systems



IT renewal in 6 major markets



Low-risk implementation: launch in small pilot market; go-live in 2018



Estimated total time:

10 years



Estimated total investments: 2016–2020: ~ € 185M

2021–2025: ~ € 150M–200M



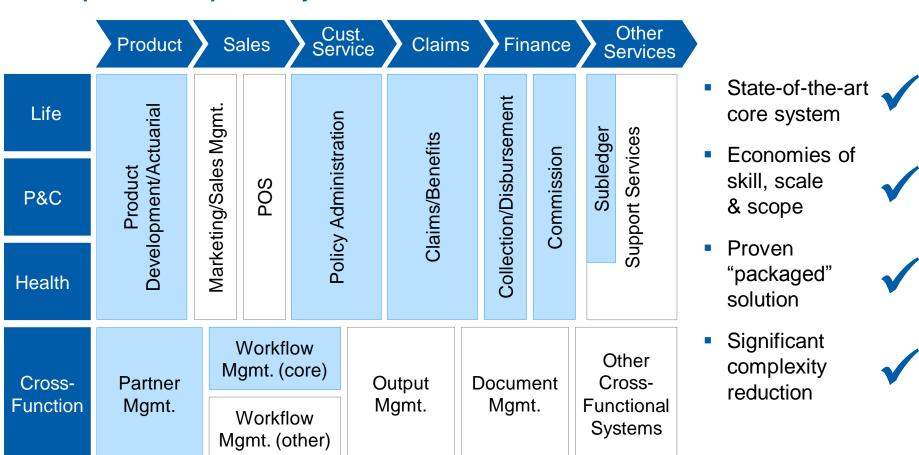
New IT systems as a basis for UNIQA's digital future

Investments in new IT systems will ensure robustness and enhance competitiveness



Shared core platform reduces IT complexity

Shared platform simplifies key elements of the core business value chain

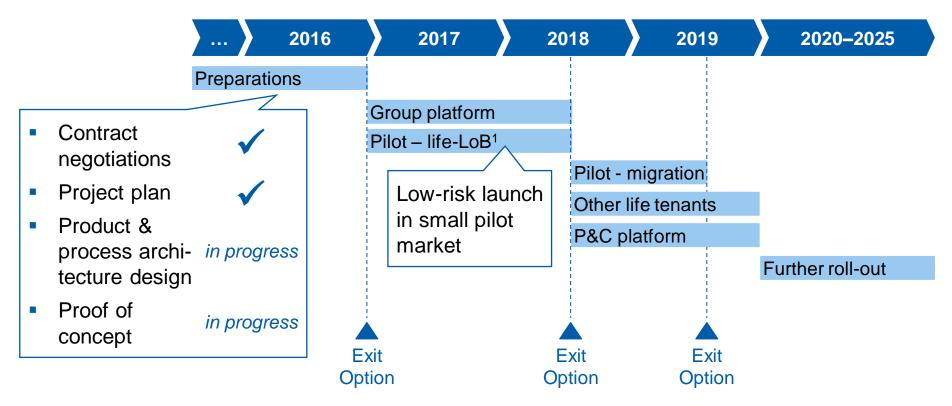


New core platform element



Finalising preparation of core systems implementation

IT implementation timeline



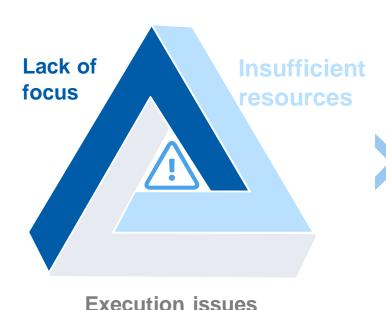
Sequential implementation of new IT core systems will start in 2017

UNIQA Investor Relations 1: Line of business 26



UNIQA's measures to avoid IT project challenges

Typical IT project challenges



UNIQA's measures for project success



Pre-integrated and proven platform solution





System-led implementation





Country-overarching Group governance





Project steering by business and IT





Assignment of top employees to project





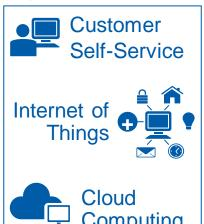
Agenda

	Outline	A. Brandstetter	Main Messages
	UNIQA 2.0: 2011–2015	A. Brandstetter	Achievements
	UNIQA 2.0: 2016–2020	A. Brandstetter	Overview
			Group Structure & Governance
Capital			TOM & IT Core
Markets			Digital Transformation
Day		K. Svoboda	Life
			P&C
			Health
			Financials
	Targets 2020	A. Brandstetter	Strategic & Financial Ambition



Digitisation is changing the insurance industry

Digitisation

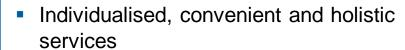






Impact on insurance business model





- Any time and anywhere
- Omni-channel and multi-access



Growing data availability and analytics needs

- New data sources and analysis opportunities
- Machine learning and decisioning
- Innovative service and product offerings



New dimension to improve operational excellence

- Capability to quickly adjust to innovation trends
- Real-time, online transaction capabilities
- Support of partner ecosystems

New digital solutions are required to ensure future sustainability of business model



UNIQA is well-positioned to excel in the digital age

UNIQA is ready for a digital model and...

Clients	Customer-centricity & excellent, innovative brand	√
Processes	Process excellence & significant cost savings	√
Products	Broad and innovative products & strong cross-selling potential	✓
Governance	Efficient new set-up & synergies across markets	√
Technology	IT core system initiative & stream-lined IT organisation	✓

... demonstrated successful first steps

Telematics (Safe-Line)





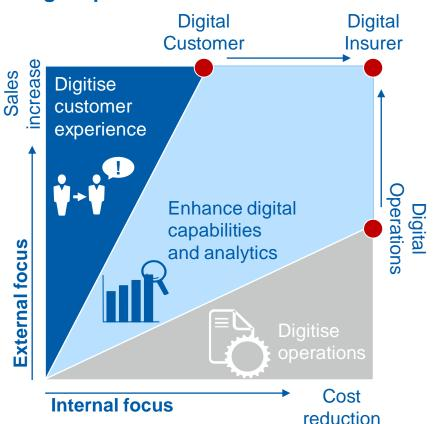
Client centre "MyUNIQA"

Claims App



UNIQA strives to become one of the leading digital insurers in Austria and CEE

Our digital path¹



- Foster UNIQA's innovation culture
- Sequentially build up capabilities to digitise
 - Customer experience
 - **Operations**
- Enhancement of analytical abilities as a foundation
- Accompanied by conscious investments in "digital bets"
- Ambition reflected in new organisational set-up

Investments of € 75M agreed for UNIQA's digital transformation until 2020



UNIQA plans various near-term digital initiatives

Examples of planned near-term digital initiatives







Advanced customer portal including (video) chat abilities



Online platform (pilot project CE)

Enhanced digital capabilities and analytics



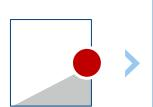


Fraud prevention analytics



Customer data analytics

Digital operations





Automatic underwriting



Flexible pricing tool



Three new roles to drive digital transformation and innovation

New functional roles/units







Responsibilities and value-add

- Screening the market for and creating innovative business model ideas
- Enabling and managing "digital bets" within the organisation
- Managing strategic investments in start-ups/joint ventures
- Developing the digital strategy and designing a Group-wide digital roadmap
- Enabling digital services for current business capabilities throughout the existing organisation
- Managing scope and investments of digital project portfolios
- Developing data science, for example, comprehensive customer data analytics and capabilities for use within business units
- Establishing a seamless data infrastructure and ensuring data consistency throughout the organisation





We will create a UNIQA ecosystem along our vision "Longer, better life for our clients"

UNIQA aims to be a "Better Life Service Company"

- Innovative product and service propositions beyond traditional insurance products
- Tailoring of offerings to individual needs to ensure daily relevance
- Service "members" rather than "clients"
- Building a strong relationship and enabling constant communication with members
- Clear omni-channel/multi-access proposition with 24/7 availability



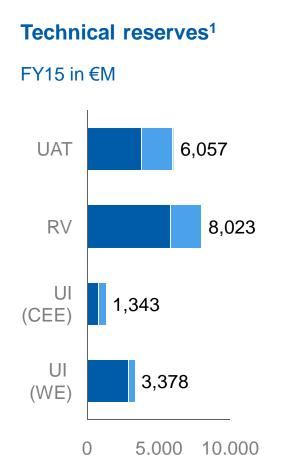


Agenda

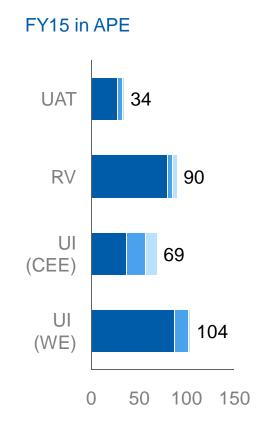
	Outline	A. Brandstetter	Main Messages
	UNIQA 2.0: 2011–2015	A. Brandstetter	Achievements
	UNIQA 2.0: 2016–2020	A. Brandstetter	Overview
			Group Structure & Governance
Capital Markets			TOM & IT Core
			Digital Transformation
Day		K. Svoboda	Life
			P&C
			Health
			Financials
	Targets 2020	A. Brandstetter	Strategic & Financial Ambition



Major share of UNIQA's life business in Austria



New business



- Essential share of UNIQA's life portfolio in Austria (~75% of technical reserves in UAT and RV)
- Currently, still focus on traditional products (~70% of all technical reserves)
- Italian business mainly single premium (95%)
- Generally Bancassurance business more profitable
 - Profitable annex products in AT
 - Small, but profitable in CEE

Traditional Unit Linked Risk

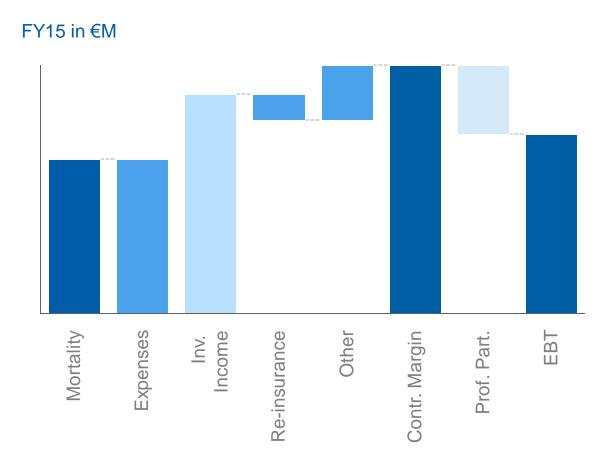
UNIQA Investor Relations

1: Based on local GAAP reserving



Increased focus on expense and risk result

UNIQA profit sources¹



- Solid mortality result
- Investment result clearly covers guarantees and allows for small profit participation
- Further expense result improvement through Group-wide cost programme expected
- Contribution margin as residual reflecting also re-insurance and other results

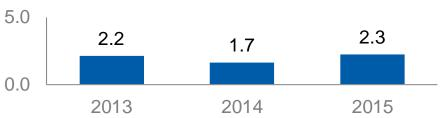
UNIQA Investor Relations 1: Group approximation 37



New business margin improved in 2015

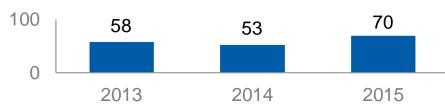
New business margin

PVNBP Ratio in %



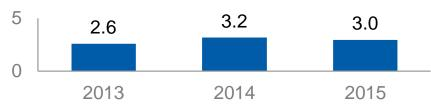
New business value (life & health)

In €M



Present value of new business premiums

In €BN

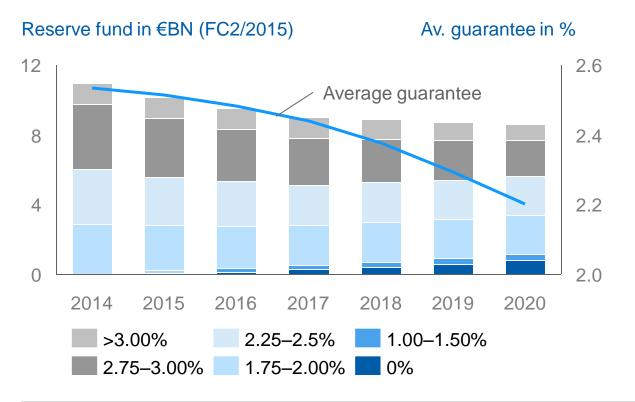


- New business margin increased to 1.9% (2014: 0.6%) in Italian life business due to new product generation offering reduced guarantees
- Continuation of highly profitable new business in the CEE region (NBM 6.1%, 2014: 5.9%)
- In Austria new traditional product successfully implemented and together with health business overall positive development to 2.0% (2014: 1.5%)



Guarantees in portfolio will decrease significantly

Austria: Actuarial reserve fund by guarantees



Development until 2020

- Reduction of actuarial reserve funds from € 10.9BN to € 8.6BN mainly due to
 - Stop of prolongations
 - Product strategy shift
- Maturing¹ of 38% of reserves with ≥3% guaranteed interest
- Average guarantees to drop from 2.53% (2014) to 2.20% in 2020

A decrease in life insurance actuarial reserve fund of € 2.3BN in 2014–2020 will result in € 200M to € 230M reduction in required risk capital

UNIQA Investor Relations 1: Or other forms of termination 39



Why life insurance in Austria is different

	Austria	Germany
General remarks	 Various similarities between Austrian and German traditional life business Key differences due to new regulations or overall market development 	
Average guarantee	 Market average: 2.85% New business 2015: 1.50%² 	Market average: 3.10%New business 2015: 1.25%
Profit sharing	 All profit sources are shared At least 85% of the gross surplus shared with client (10y look back) 	 All profit sources are shared independently of each other (90% from interest profit, 25–50% from others)
ZZR ¹	 Based on factor approach Started year end 2013 and can be built up linearly over 10 years Only in local accounts 	Based on a single contract basisMore sophisticatedOnly in local accounts

Austrian life insurance environment offers essential advantages

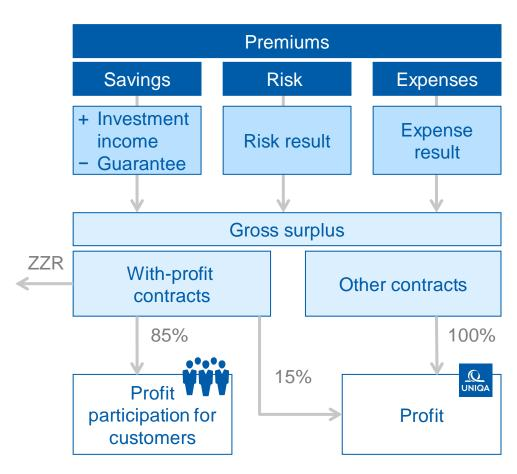




Key components of Austrian profit sharing system

Simplified illustration

Profit sharing overview



- Within the "gross surplus" different profit sources are accumulated
- Profit sharing above 85% can be accounted for in upcoming years and hence it can be used to reduce future profit participation
- Up to 50% of the ZZR is financed by the customer
- Company can build up surplus funds to counterbalance profit participation over time



UNIQA's new life strategy is based on three pillars

Life 2016-2020



Strategic Ambition:

"Reduce capital requirements and increase profitability"

Management rules



- Product management
- Profitability steering:
 - Capital allocation
 - Min. interest rate risk
 - Capital requirements

Inforce business



- Inforce handling/management and expense reduction
- Portfolio optimisation
- Asset management & ALM

New business



- Tactical product enhancement
- Strategic product development



Digital Transformation:



Core IT:

- Sales support (Apps)
- New product generation
- Bancassurance digital distribution
- Straight through processing
- Customer selfservice portal
- Auto rating

applications

P&C



New traditional product reduces capital intensity

Our new traditional product



Product details



- Modular product incl. biometric options
- Higher flexibility for customers (e.g. surrender values)
- Clear and transparent in the interest of consumer protection



Technical Details

- Based on a traditional concept
- Guarantee on savings portion of the premium, 0% interest rate guarantee
- Reduced cost base incl. commission
- Terminal bonus distributed at maturity of the contract

More than 40,000 contracts sold in AT in 2015



UNIQA's life insurance objectives 2020

Life 2016–2020



"Reduce capital requirements and increase profitability"

Management rules



Inforce business



New business



Targets 2020

€ 2.6BN GWP

€ 30M-35M p.a. new business value

50–70 bps margin on reserves¹

16% NCR



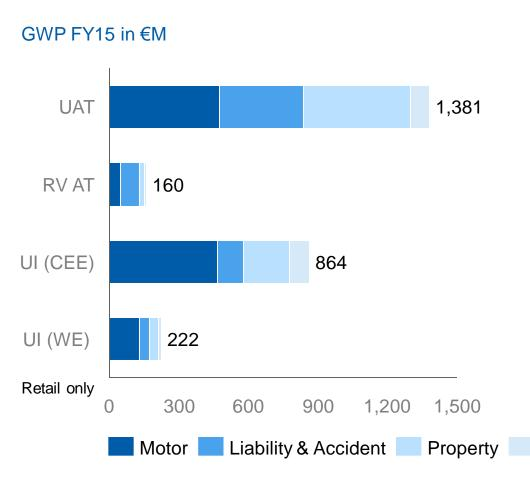
Agenda

Capital Markets Day	Outline	A. Brandstetter	Main Messages
	UNIQA 2.0: 2011–2015	A. Brandstetter	Achievements
	UNIQA 2.0: 2016–2020	A. Brandstetter	Overview
			Group Structure & Governance
			TOM & IT Core
			Digital Transformation
		K. Svoboda	Life
			P&C
			Health
			Financials
	Targets 2020	A. Brandstetter	Strategic & Financial Ambition



UNIQA's P&C business is well-diversified

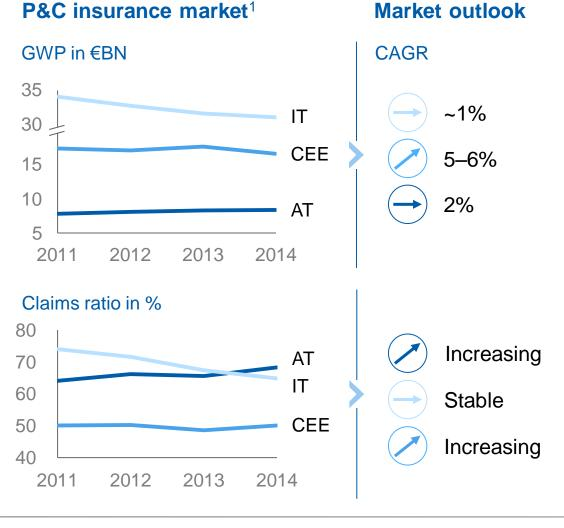
Business mix



- P&C insurance key business line with € 2.6BN turnover
- Low interest rate environment increases pressure on P&C profitability
- Profitability has improved by 5pp since 2011 due to various measures – still ongoing
- Significant growth in corporate business since launch of strategic initiatives in 2011



UNIQA expects to grow above market average



Expectations

Austria

- UNIQA growth in line with market
- RV AT outperforms market

International

- Attractive market growth in CEE
- UNIQA growth slightly above market

Profitability

- P&C cycle reached a peak, followed by a premium erosion and pressure on margins in the next years
- Impact offset by ongoing cost management and efficiency improvement

UNIQA Investor Relations 1: Source: VVO 47

P&C



UNIQA's P&C strategy is based on six measures

P&C 2016-2020



Strategic Ambition:

"Further increase P&C profitability and ensure differentiated growth"

Portfolio management



- Portfolio analysis
- Optimisation renewals/ cross-selling

Claims management



- Insourcing of claim handling
- Standards e.g. CCF¹

Antifraud



- Group-wide processes sharing
- IT for fraud detection

Pricing retail/SME



- Holistic pricing levers
- New pricing approach

Product innovation



- Compl. products
- Telematics
- Assistance services

Corporate business



- Further development
- Leverage footprint

Potential



Digital Transformation:



Core IT:

- Digital claims management
- Modular products

- IoT product and services
- Fraud management
- Customer selfservice portal
- SME automation

UNIQA Investor Relations 1: Closed claims file review 48



Deep dive: Claims management & anti-fraud

Measures taken





Closed claims files review project "Ul Motor & Property"



Improvement of bodily injuries management



Insourcing of green card claims handling¹

- Optimisation of processes
- Implementation of Group-wide standards
- Introduction of centralised trainings
- Evaluation of external tools





Group-wide anti-fraud harmonisation measures



Introduction of fraudulent claims detection

- Increased focus on transparency and efficiency
- Introduction of CIS²: automated verification of weather history for claims caused by storm, hail or lightening



Deep dive: UNIQA's target pricing system





- Holistic pricing levers across all processes
- Align with profitability targets & risk appetite
- Integrate pricing with product & marketing strategy



Building blocks

Product development process

Transparency for commercial price setting

Sales strategy & process

Active steering of sales approach



Resource foundation

Establish pricing functions

Flexible

tariffs

Harmonise tools

- Overarching processes
- Increase data quality & storage

Not just another pricing tool, but considering the entire value chain

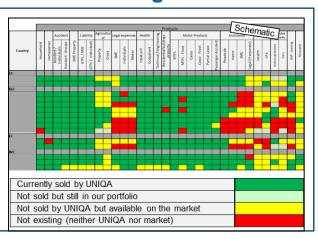
P&C



Deep dive: Expand international product portfolio



Product offering overview



- Opportunities in product offering identified
- Expected market potential analysed
- Demand for new (digital) products

Two focus products derived



Legal protection insurance

- Increase sales where product already available
- Introduce where not yet sold by UNIQA



Telematics

- UAT is the only insurer in AT to implement telematics as a service & pricing component
- Further development in telematics

Leverage existing products across all markets



UNIQA's P&C insurance objectives 2020

P&C 2016-2020



"Further increase P&C profitability and ensure differentiated growth"

Portfolio management



Claims management



Anti fraud



Pricing retail/SME



Product innovation




Corporate business



Targets 2020

4% p.a. GWP growth in 2016– 2020¹



<95%

~28%



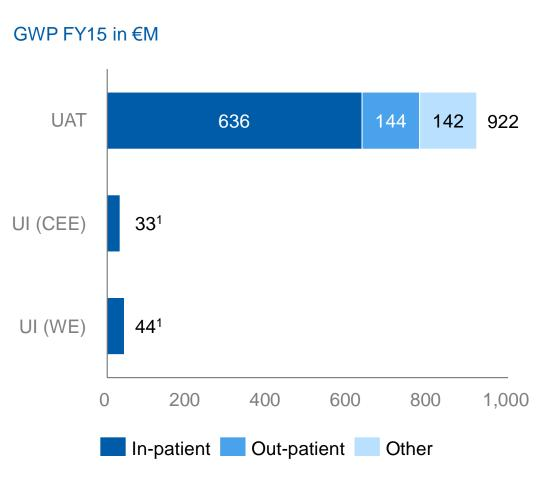
Agenda

Capital Markets Day	Outline	A. Brandstetter	Main Messages
	UNIQA 2.0: 2011–2015	A. Brandstetter	Achievements
	UNIQA 2.0: 2016–2020	A. Brandstetter	Overview
			Group Structure & Governance
			TOM & IT Core
			Digital Transformation
		K. Svoboda	Life
			P&C
			Health
			Financials
	Targets 2020	A. Brandstetter	Strategic & Financial Ambition



UNIQA Austria drives the Group's health business

Business mix

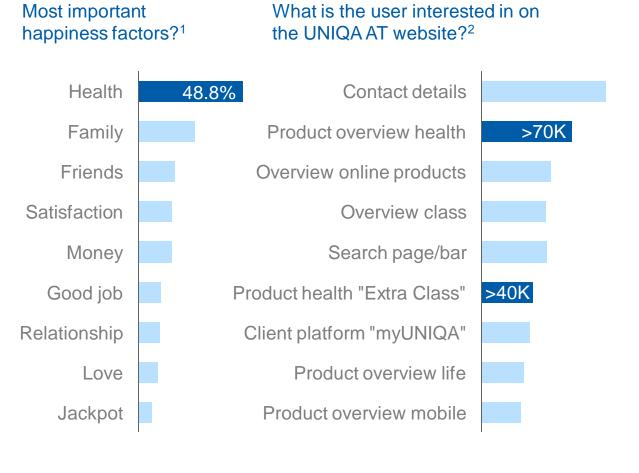


- In-patient insurance UNIQA's main profit source
- Stable growth at 2–3% in Austria
- CEE business starting to evolve – opportunistically and adapted to local market development
- Main volume of WE business driven by Italy



Health is an important issue in the Austrian market

Meaning of "happiness" in Austria



Health insurance market

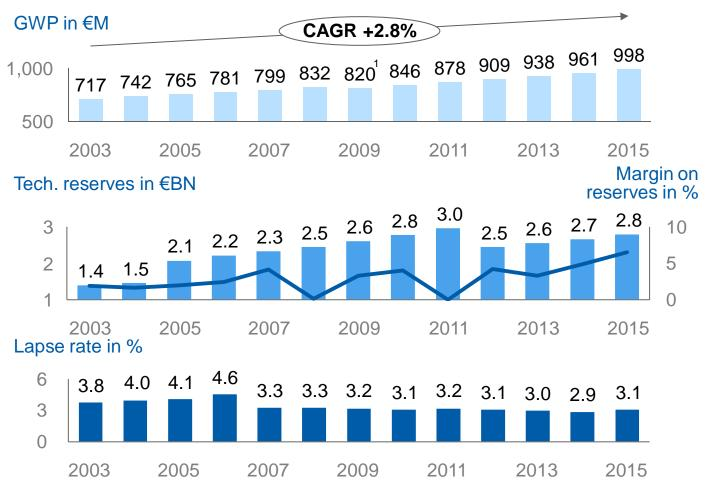
- Mandatory statutory health insurance (SHI)
- Role of private health insurer (PHI) complementary
- Private ward in public hospitals officially recognised
- Sufficient number of private hospitals
- Calculation similar to life insurance (SLI)
- High market concentration

P&C



Profitable growth demonstrated over the last decade

Profitable growth (Group figures)



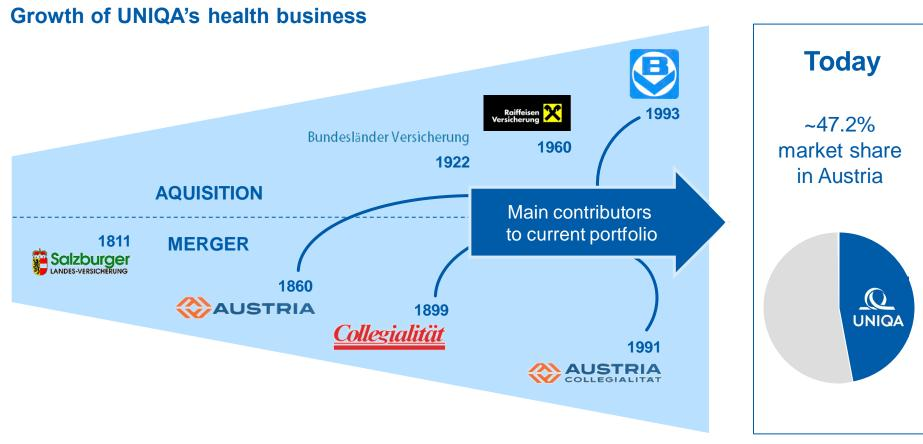
Long-term profitability supported by Austrian market specifics:

- Ability to adjust premiums based on cost development
- Agreed prices for health services through joint negotiations with healthcare providers
- Continuously low lapse rate
- Stable cash contributor to the Group

P&C



UNIQA dominates the Austrian health market



Solid market leader position achieved – major changes unlikely



UNIQA's market dominance rests on four pillars

Health 2016-2020



Strategic Ambition:

- "Remain market leader in profitable health business"
- "Sustainable cash flow generation"

Brand



- Strong brand, reputation and trust of our clients
- Critical mass in the Austrian health market

Sales



- Large tied agent network with more than 350 outlets
- Strong broker sales

 also in Group
 insurance

Value proposition



- High quality offer
- Unique assistance services in market, e.g. network of vital coaches or "health truck"

Health value chain integration



 UNIQA is the only Austrian insurance provider covering wider health value chain (hospitals & care centres)



Digital Transformation:



Core IT:

- Online health tool
- Multi-currency/tenancy
- Integration into health ecosystem
- Integration into distribution systems
- Customer selfservice portal
- Supply chain integration

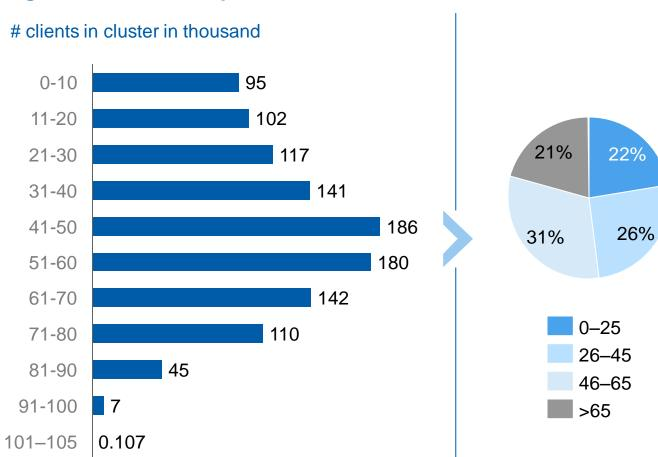
applications





Success story to continue for many years to come

Age structure of our portfolio in UNIQA Austria



- Portfolio with high number of insured clients under 45 of age (~540K)
- Long-term
 perspective for
 profitable health
 business
- 1/3 of UNIQA's health business is based on Group contracts



UNIQA's health insurance objectives 2020

Health 2016-2020



- "Remain market leader in profitable health business"
- "Sustainable cash flow generation"

Brand



Sales



Value proposition



Health value chain integration



Targets 2020

2.5-3%

p.a. GWP growth 2016-2020

€ 25M-30M

new business value

350-450 bps

margin on reserves1

14%

NCR



Agenda

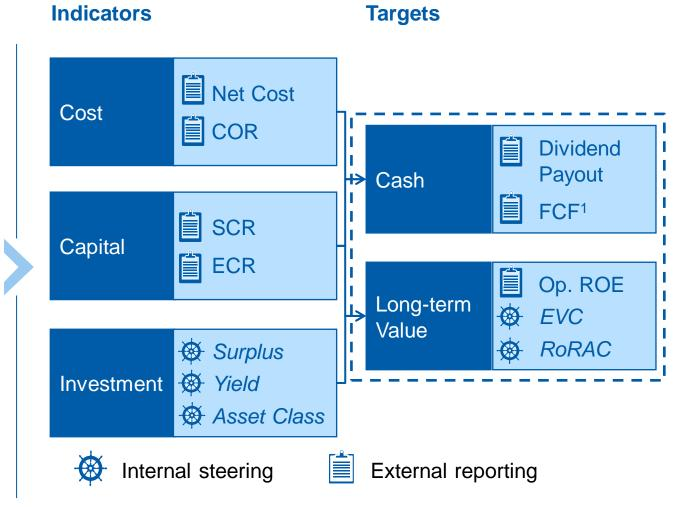
Capital Markets Day	Outline	A. Brandstetter	Main Messages
	UNIQA 2.0: 2011–2015	A. Brandstetter	Achievements
	UNIQA 2.0: 2016–2020	A. Brandstetter	Overview
			Group Structure & Governance
			TOM & IT Core
			Digital Transformation
		K. Svoboda	Life
			P&C
			Health
			Financials
	Targets 2020	A. Brandstetter	Strategic & Financial Ambition



UNIQA's guiding principles

Management philosophy

- Focus on economic value creation
- Understandable, transparent, economic value based parameters
- Embedded in an organisational management philosophy and decision processes
- Definition of operating ROE as an overarching target for external communication



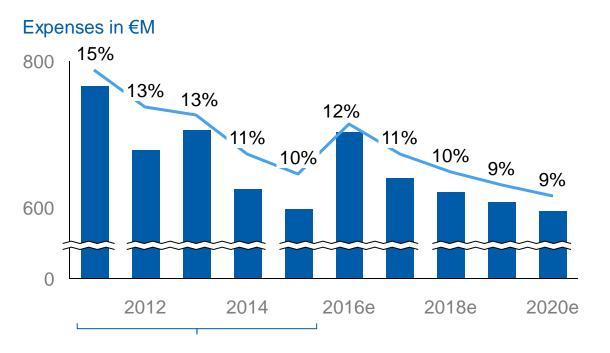
UNIQA Investor Relations 1: Free cash flow 62





UNIQA will further improve its cost base

Cost development



€ 140M Net reduced cost base since 2011

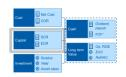
Net admin cost ratio¹ Operating exp

Operating expenses (excl. commissions, incl investments)

UNIQA's plan up until 2020

- Approx. additional € 240M costs until 2020 (~€ 100M in 2016) to advance UNIQA's future business model
 - Further improve operational excellence in core business
 - Systematic harmonisation of UNIQA's operating model (Core IT and TOM)
 - Continued digitisation of UNIQA's business model
- Improve net admin cost ratio to <9%

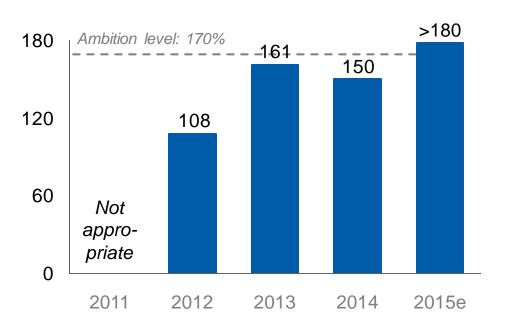




UNIQA strengthened its capital position

ECR¹ quota development

ECR quota in %



Measures to reduce required capital since 2011

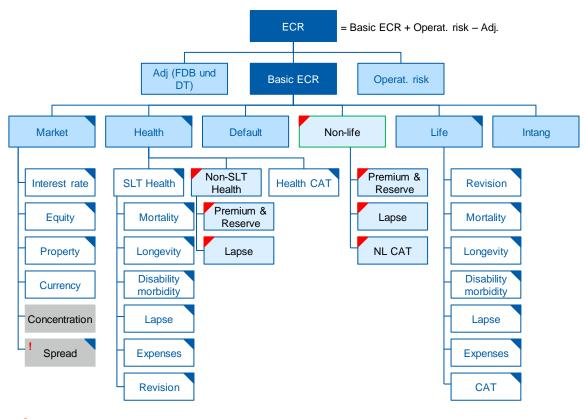
- Release of asset classes private equity, hedge funds and partially ABS
- Reduce duration gap
- Restructuring of motor business CEE
- Strengthen new business profitability
- In-force measures traditional life book





UNIQA's economic capital model (ECM)

UNIQA Group's economic capital model



- Calculated according to UNIQA internal economic methodology
- Allowance for the risk absorbing effect of Future Discretionary Benefits (FDB)
- Calculated with partial internal model

Model details

- Based on SII standard approach
- Spread risk and concentration risk are valued on the basis of an internal approach
- The underwriting risk of nonlife is valued on the basis of the partial internal model
- Correlation assumptions equal to standard formula – this does not apply to the partial internal model where internal coefficients are used
- Underlying risk measure:
 99.5% VaR (Value at Risk)
 over a 1-year time horizon



Group ECR Results

Economic capital position

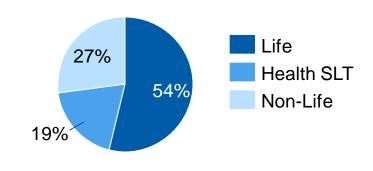


- Own Funds Economic Capital Requirment
- The Solvency capital position according to the pure EIOPA standard formula is 192%
- The following measures are used

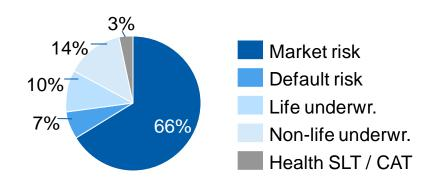
Internal Model: Yes, P&C business
Sovereign Risk charge: Yes (full loading)
Volatility Adjustments: Yes (not dynamic)

Transitionals: No Matching Adjustments: No

ECR split by line of business

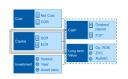


ECR split by risk module

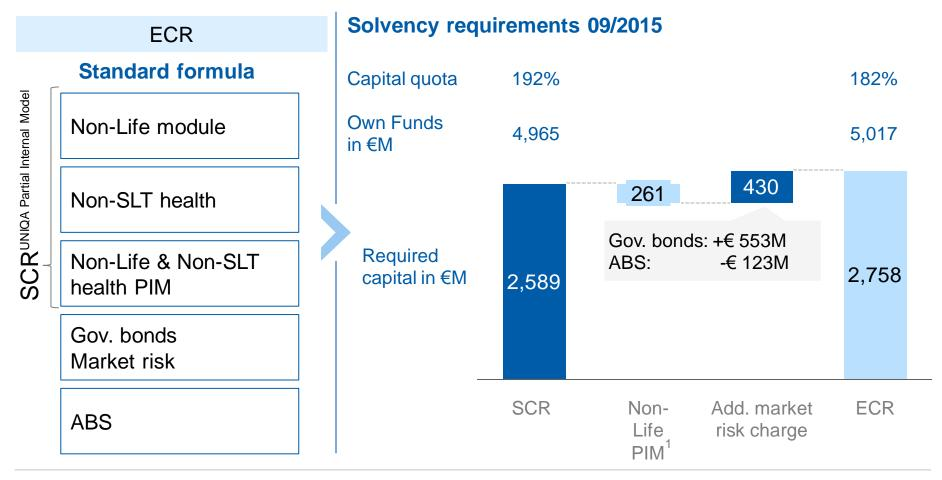


UNIQA Investor Relations 1: Confidence level 99.5% 66





SCR capitalisation even higher than ECR



Strong capital base even though we do not use transitionals

UNIQA Investor Relations 1:Partial internal model regulatory view

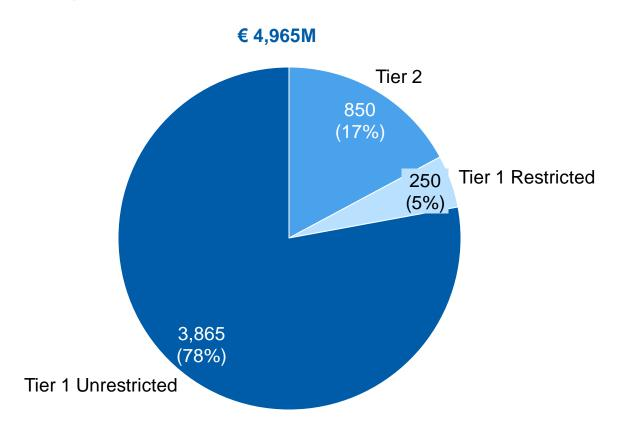






Tiering Solvency II Basic Own Funds

Tiering overview



- High quality tier 1 capital with significant debt capacity of € 500M excluding restricted capital
- Current tier 1 restricted component grandfathered subordinates with 1st call December 2016
- Tier 2 entails € 500M
 31NC11 bond successfully issued in July 2015

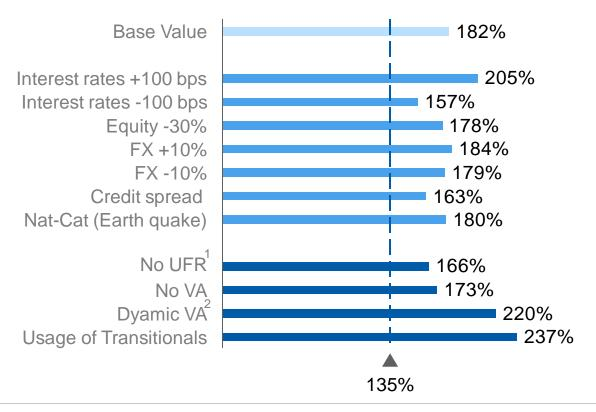
UNIQA Investor Relations 1: SCR 50% = 1,295-850 68





ECR quota above 155% in stress scenarios

Sensitivity of ECR quota



- Sensitivity³ analysis supports target ratio of 170% (as fall below internal limit of 135% can be avoided)
- Economic sensitivities are key to Group, especially changes in interest rates and spreads
- Additional sensitivities to changes in the UFR or VA provide transparency

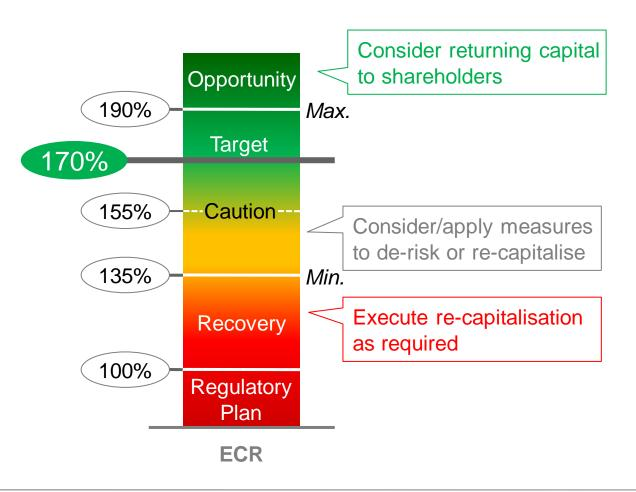
Even in stress scenarios, we maintain a sufficient capital basis – ECR quota target is set at 170%





UNIQA follows a clear steering approach

Solvency steering rules



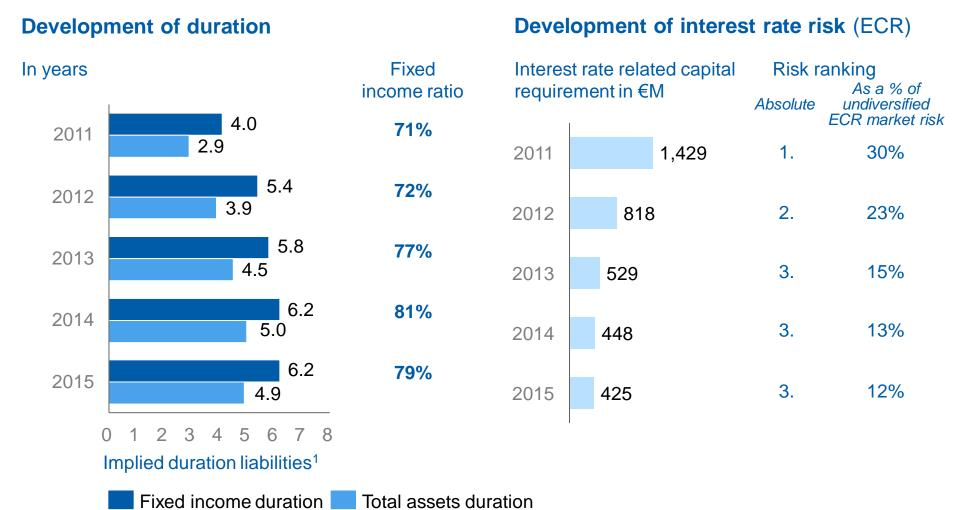
- Solid capital base as prerequisite in current market – ECR target set at 170%
- Clearly defined risk ambition and shareholder promise
- Strict management of capital adequacy across all levels of the organisation







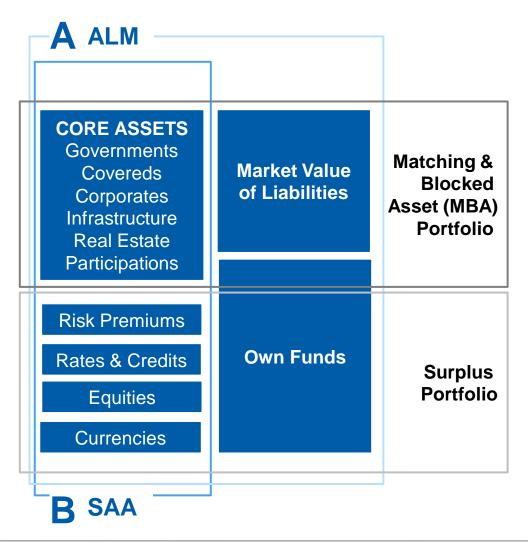
UNIQA has reduced its interest rate risk since 2011







Clearly defined asset management strategy



Asset Liability Management (ALM)

 An integrated view on assets and liabilities ensure duration and convexity matching as well as compliance with risk preference

B Strategic Asset Allocation (SAA)

- MBA portfolio replication of liability cash flows
 - Low P&L volatility
 - Absolute return driven
- Surplus portfolio with higher potential yield by investing in more volatile risk premiums
 - Decomposition of asset classes in single risk premiums
 - Risk return ratio to be compliant with allocated risk-taking-capacity



Evolution of UNIQA's ALM concept and future trends as well as developments

ALM measures already implemented

- Implementation of MBA/surplus concept
- Definition of a core investment universe for MBA investments
- Ongoing reduction of the AL-mismatch
- Stabilised return of the matching portfolio via optimising the existing real estate exposure and starting infrastructure debt investments
- Implementation and ongoing advancement of portfolio construction and risk premium concept

Catalogue of measures to be implemented in 2017 ff.

- Stabilisation of MBA portfolio investment yields by investing in asset classes with insurance business compliant economic and accounting risk return profile
 - Internationalisation of real estate strategy
 - Adjustment of participation strategy
 - Verification of the strategic fit of infrastructure equity investments
- Further surplus portfolio diversification through continuous advancement of risk premium investment universe

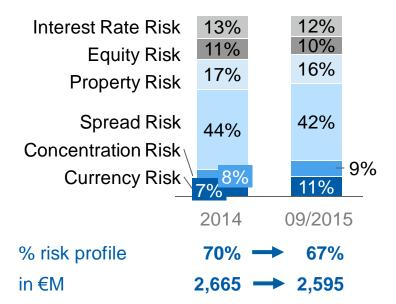
General strategic approach

- Insurers are cash rich: obvious strategy is to earn illiquidity premiums
- Additional diversification from enlargement of investment universe
- Optimising the portfolio by balancing economic and accounting efforts



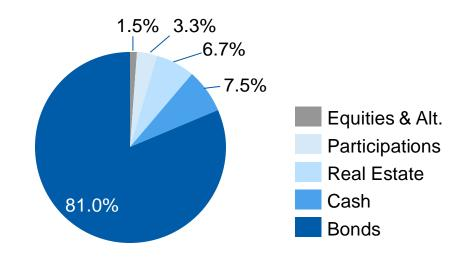
UNIQA's asset and risk distribution

Market risk



- Currently, spread risk as main driver of our market risk
- Currency risk increased since several FX hedges no longer treated as risk mitigation measures
- Intension to increase portfolio diversification

Asset allocation 2015 (IFRS figures)



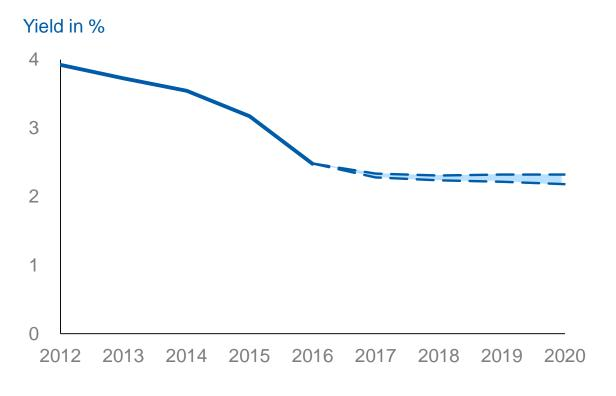
- Decrease in bonds and increase in cash due to placement of subordinated tier 2
- Recent decrease in property exposure due to conversion of strategic risk preferences and strategic asset allocation





UNIQA is able to stabilise the investment yield

Expected investment yield



- Substantial decline in investment yield in 2016 driven mainly by
 - Ongoing low interest rate environment
 - Maturing of high interest rate bonds
 - Significantly reduced real estate sales in 2016
- Moderate requirement for reinvestments at current low yields due to matching concept
- Risk and illiquidity premiums to be used to ensure stabilisation from 2017 onwards

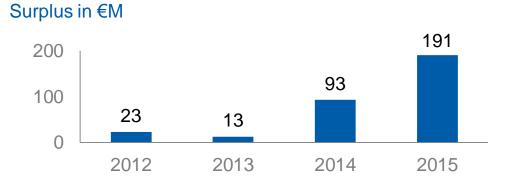
Sustainably low interest rates require receipt of risk and illiquidity premiums



UNIQA 2.0: 2016-2020

Solid growth in Group free surplus generation

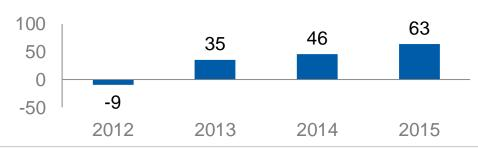
Life and health free surplus generation



Overview

P&C free surplus generation¹

Surplus in €M



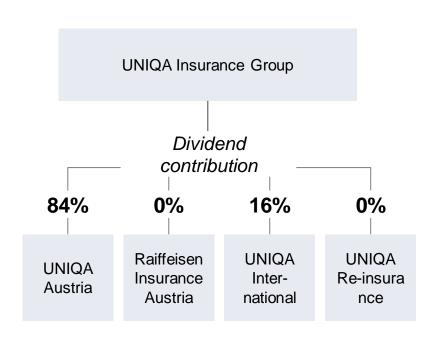
- Strategic measures support stable and growing free surplus generation
- Less capital intensive new business in life and health (reduction of guarantees)
- Reduction in one-off commission payments
- In-force measures to push transfer from VIF

Strong cash flow generation supports dividend growth

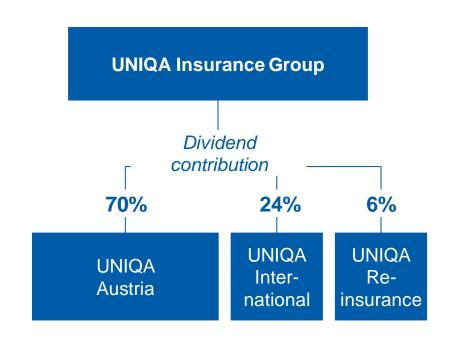


Dividend composition expected to change

Dividend composition 2016 (estimation)



Target dividend composition in 2020



We commit to growing dividend payments




Agenda

Capital Markets Day	Outline	A. Brandstetter	Main Messages
	UNIQA 2.0: 2011–2015	A. Brandstetter	Achievements
	UNIQA 2.0: 2016–2020	A. Brandstetter	Overview
			Group Structure & Governance
			TOM & IT Core
			Digital Transformation
		Life P&C Health Financials	Life
			P&C
			Health
			Financials
	Targets 2020	A. Brandstetter	Strategic & Financial Ambition



Clearly defined objectives to take UNIQA up to 2020

Delivering cash generation and long-term growth



Investing in the future and delivering core business excellence 1



Customer growth



Focus on core business

3 6

Implementation of key programmes

4



Solid capital base

5



Attractive financials

Ensure customer relevance

Consciously invest in our future

Programmes launched to further improve business excellence

Monitor and secure capital strength

Generate cash



Recap of today's main messages



Since 2011, UNIQA has built a strong capital foundation and establish a solid financial track record

- B Initiatives & investments
- Current market conditions and decreasing investment yields challenge traditional business models
- B2 Initiatives have been launched to improve core business excellence and ensure relevance in the digital age
- Significant investments are required to advance UNIQA's business model for the future

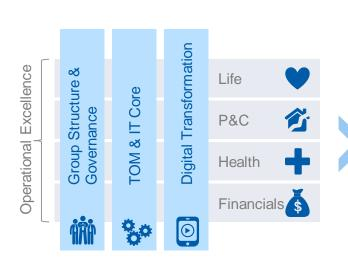
C Attractive results

- As a consequence, UNIQA will be able to achieve attractive financial results
- Constantly reduced capital requirements and sustainable cash flow generation enable increasing dividend payments

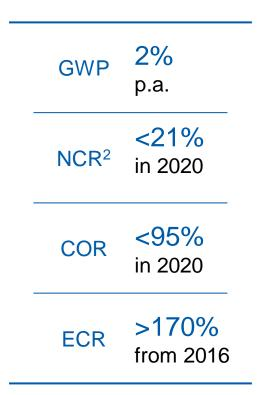


UNIQA will ensure attractive financial results

Key initiatives 2016–2020



Operating KPIs



Targeted financial results

13.5% operating ROE¹ average in 2017–2020

"Each year increasing DPS" in 2016–2020

We are ready for the future – with a solid capital base and attractive financials



Disclaimer

This Presentation is being provided for information purposes to selected recipients only and does not constitute or form part of, and should not be construed as an offer or invitation or recommendation to, purchase or sell or subscribe for, or any solicitation of any offer to purchase or subscribe for any securities in UNIQA Insurance Group AG, a stock Corporation organised under Austrian law (the "Company"), in any jurisdiction. Neither the Presentation, nor any part of it nor anything contained or referred to in it, nor the fact of its distribution, should form the basis of or be relied on, in connection with, or act as an inducement in relation to, a decision to purchase or subscribe for or enter into any contract or make any other commitment whatsoever in relation to any such securities.

The information contained in this Presentation has been provided by the Company and has not been verified independently. Unless otherwise stated, the Company is the source of information.

No reliance may be placed for any purpose whatsoever on the information or opinions contained in the Presentation or on its completeness, accuracy of fairness. No representation or warranty, express or implied, is made or given by or on behalf of the Company or any of its respective directors, officers, employees, agents or advisers as to the accuracy, completeness or fairness of the information or opinions contained in the Presentation and no responsibility or liability is accepted by any of them for any such information or opinions. In particular, no representation or warranty is given as to the achievement or reasonableness of, and no reliance should be placed on any projections, targets, estimates or forecasts contained in this Presentation is or should be relied on as a promise or representation as to the future.

This Presentation contains forward-looking statements based on the currently held beliefs and assumptions of the management of the Company, which are expressed in good faith and, in their opinion, reasonable. The Company does not guarantee that the assumptions underlying such forward-looking statements are free from errors. Forward-looking statements involve known and unknown risks, uncertainties and other factors, which may cause the actual results, financial condition, performance, or achievements of the Company, or industry results, to differ materially from the results, financial condition, performance or achievements expressed or implied by such forward-looking statements. Given these risks, uncertainties and other factors, recipients of this document are cautioned not to place undue reliance on these forward-looking statements.

All features in this Presentation are current at the time of publication but may be subject to change in the future. The Company disclaims any obligation to update or revise any statements, in particular forward-looking statements, to reflect future events or developments.

Statements contained in this Presentation regarding past events or performance should not be taken as a guarantee of future events or performance. Where any information and statistics are quoted from any external source, such information or statistics should not be interpreted as having been adopted or endoised by the Company as being accurate.

Presentations of the company usually contain supplemental financial measures (e.g., return on investment, return on equity, gross/net combined ratios, solvency ratios) which the Company believes to be useful performance measures but which are not recognised as measures under International Financial Reporting Standards, as adopted by the European Union ("IFRS"). Therefore, such measures should be viewed as supplemental to, but not as substitute for, balance sheet, statement of income or cash flow statement data determined in accordance with IFRS. Since not all companies define such measures in the same way, the respective measures may not be comparable to similarly-titled measures used by other companies.

Prospective recipients should not treat the contents of this Presentation as advice relating to legal, taxation or investment matters, and are to make their own assessments concerning such matters and other consequences of a potential investment in the Company and its securities, including the merits of investing and related risks.

In receiving any information relating to the Company (whether in written or oral form), including information in this Presentation, you will be deemed to have represented and agreed for the benefit of the Company (i) that you will only use such information for the purposes of discussions with the Company, (ii) to hold such information in strict confidence and not to disclose it (or any discussions with the Company) to any person, except as may be required by law, regulation or court order, (iii) not to reproduce or distribute (in whole or in part, directly or indirectly) any such information, (iv) that you are permitted, in accordance with all applicable laws, to receive such information, and (v) that you are solely responsible for your own assessment of the market position of the Company and that you will conduct your own analysis and be solely responsible for forming your own view of the potential future performance of the Company's business.